

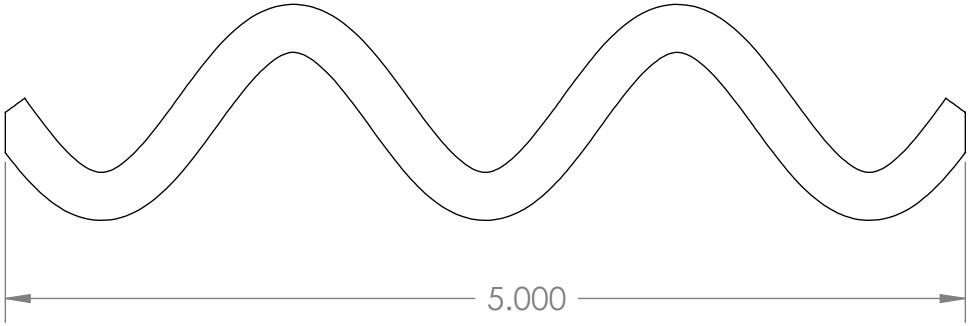

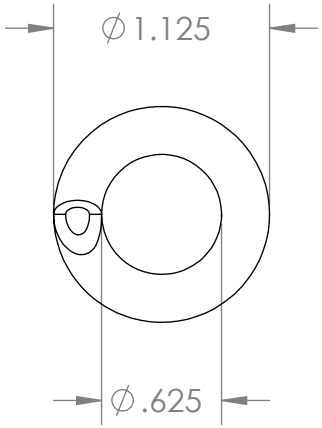

1. Material: Extruded Acrylic Tubing
2. OD: .250" ID: .125"
3. 2.5 coils. Left Hand Wound.

UNLESS OTHERWISE SPECIFIED:
DIMENSIONS ARE IN INCHES
TOLERANCES:
ANGULAR: MACH ±1° BEND ±3°
X.X = ±0.1 X.XX = ±0.01
X.XXX = ±0.005 X.XXXX = ±0.0005

INTERPRET GEOMETRIC TOLERANCING PER:
ASME Y14.5M - 1994

MATERIAL

FINISH

	NAME	DATE
DRAWN	DJY	
CHECKED		
ENG APPR.		
MFG APPR.		
Q.A.		

THIRD ANGLE PROJECTION

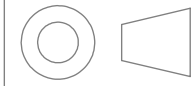

PROPRIETARY AND CONFIDENTIAL

THE INFORMATION CONTAINED IN THIS DRAWING IS THE SOLE PROPERTY OF Isolinear Engineering. ANY REPRODUCTION IN PART OR AS A WHOLE WITHOUT THE WRITTEN PERMISSION OF Isolinear Engineering IS PROHIBITED.

TITLE:

Isolinear Engineering

DWG. NO.
T Virus Spiral

REV

SCALE: 1:1

SHEET 1 OF 1

5 4 3 2 1